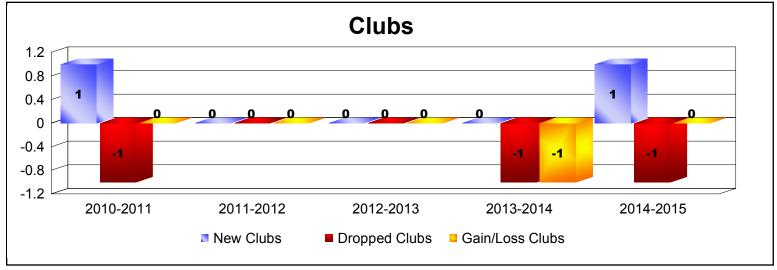
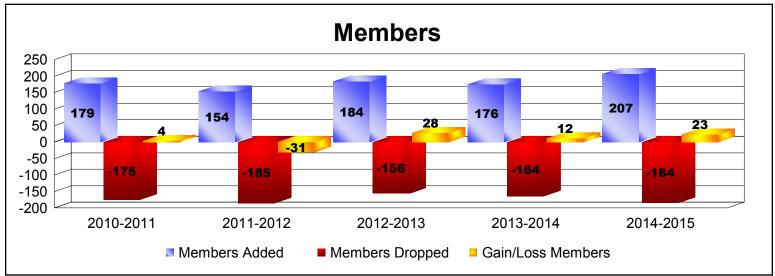
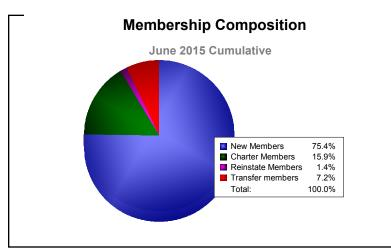
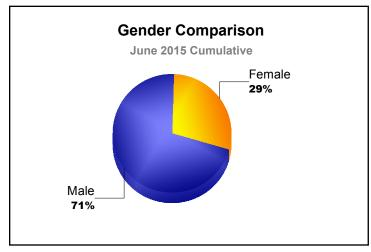
District 5M 6 As of June 2015 Cumulative

Year	New Clubs	Dropped Clubs	Gain/ Loss Clubs	New Members	Charter Members	Reinstate Members	Transfer Members	Total Member Added	Total Members Dropped	Gain/ Loss Members
2010-2011	1	-1	0	118	51	3	7	179	-175	4
2011-2012	0	0	0	149	0	3	2	154	-185	-31
2012-2013	0	0	0	160	1	8	15	184	-156	28
2013-2014	0	-1	-1	164	0	7	5	176	-164	12
2014-2015	1	-1	0	156	33	3	15	207	-184	23
Average	0	-1	0	149	17	5	9	180	-173	7









MBR0065 Page 1 of 1 7/23/2015 9:07:22AM